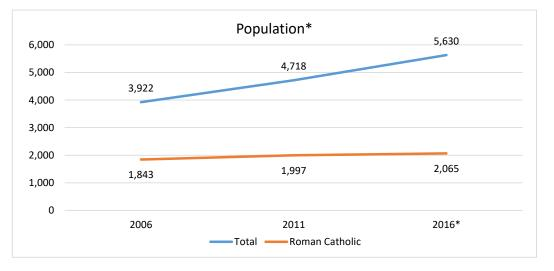
# Archdi Cese of Dublin

### OUR PARISH AT THE SERVICE OF THE GOSPEL

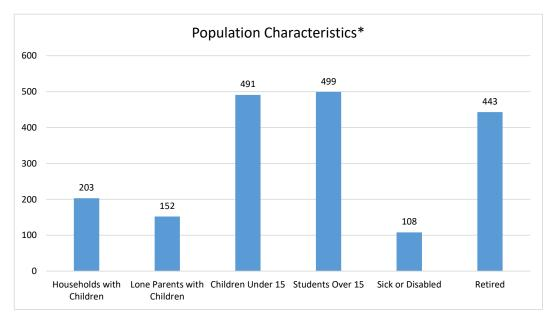
'The parish is called upon to read the signs of the times, while adapting both to the needs of the faithful and to historical changes.'

Parish: ProCathedral

#### How our population has changed:



'A parish should be really in contact with the homes and lives of the people.'



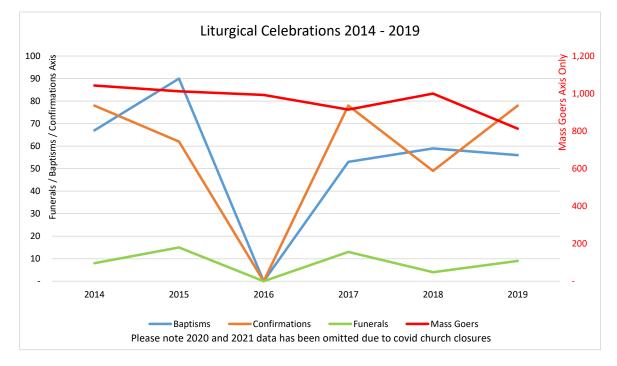
## Who we are as a Community:

'A place of welcome and compassion.'

\* Please note 2016 is the last census data available.

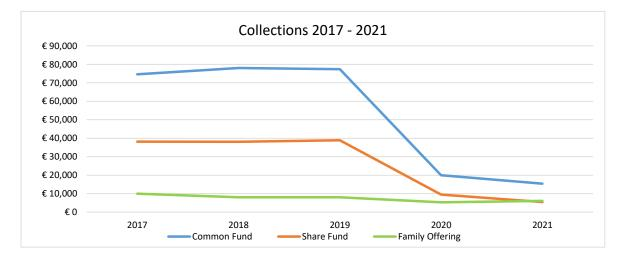
# Over recent years our liturgical celebrations have included:

| ProCathedral<br>Liturgical<br>Celebrations | 2014  | 2015  | 2016 | 2017 | 2018  | 2019 | % Movement |
|--|-------|-------|------|------|-------|------|------------|
| Baptisms                                   | 67    | 90    | -    | 53   | 59    | 56   | -16%       |
| Confirmations                              | 78    | 62    | -    | 78   | 49    | 78   | 0%         |
| Funerals                                   | 8     | 15    | -    | 13   | 4     | 9    | 13%        |
| Mass Goers                                 | 1,043 | 1,012 | 993  | 915  | 1,000 | 813  | -22%       |



#### We have also gathered resources to support the work of the parish and the diocese:

| ProCathedral<br>Collections | 2017     | 2018     | 2019     | 2020     | 2021     | % Movement |
|-----------------------------|----------|----------|----------|----------|----------|------------|
| Common Fund                 | € 74,630 | € 78,003 | € 77,367 | € 19,969 | € 15,414 | -79%       |
| Share Fund                  | € 38,135 | € 38,102 | € 38,895 | € 9,510  | € 5,473  | -86%       |
| Family Offering             | € 9,983  | € 8,079  | € 8,076  | € 5,320  | € 6,114  | -39%       |



# **Deanery Map North City Centre**

